

cut it out along the dotted lines



2

3

4

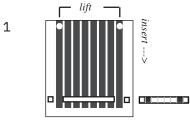
## TRY THIS.

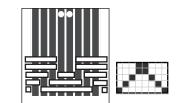
Cut out the paper loom on the left and we'll weave a draft together. Lift the black warps and insert the wefts as indicated below

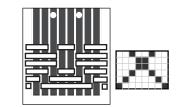
5

6

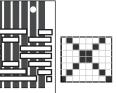
8

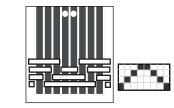


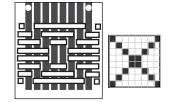





7









TRY THIS NEXT

Weave this draft to make two layers at once. Using alternating colors in the weft can help you understand how it works

Weaving as Material Calculus. Laura Devendorf & Irene Posch. adacad.org